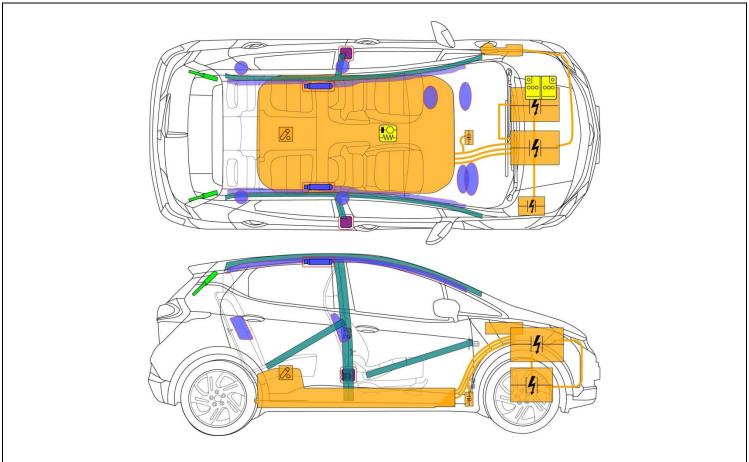


Chevrolet Bolt EV 2022-









	Airbag		Stored gas inflator		Seat belt pretensioner	SRS control unit		Pedestrian protection active system
3	Automatic rollover protection system		Gas strut/ Preloaded spring		High strength zone	Zone requiring special attention		
000 000	Battery low voltage	HH	Ultra capacitor, low voltage		Fuel tank	Gas tank		Safety valve
<u> </u>	High voltage battery pack	1	High voltage power cable component	9	High voltage disconnect	Fuse box disabling high voltage system	- 4 -	Ultra capacitor, high voltage

Identification Number	Version Number	Page Number	
1G1-21201	1	1	

1. Identification / recognition

Lack of engine noise does not mean vehicle is off: vehicle movement capability exists until vehicle is fully shut down. Always wear appropriate PPE.

Nameplate



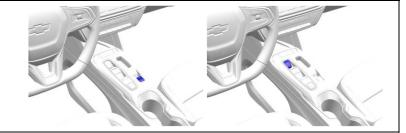
The BOLT EV can be identified by this emblem that appears on the liftgate of the vehicle.

First Responder Information Label

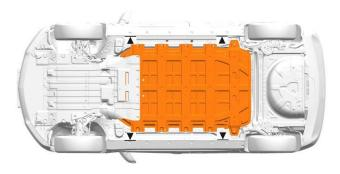
2. Immobilization / stabilization / lifting

IMMOBILIZE VEHICLE:

- 1. Block the wheels.
- 2. Pull the Electric Parking Brake (EPB) switch.
- 3. Press the P (Park) button.



LIFTING POINTS:



Indicates primary lifting locations.

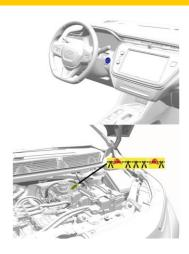
3. Disable direct hazards / safety regulations

MAIN METHOD:

- 1. Press the POWER button to disable vehicle propulsion.
- 2. Remove the keys from the vehicle.
- 3. Open the hood.
- 4. Double cut the low voltage cable marked by the yellow tape.

Do NOT cut any orange colored high voltage cables.

After disabling 12-volt power, wait at least 10 seconds to allow any un-deployed airbag reserve energy to dissipate and wait at least 1 minute to allow high voltage energy to discharge.



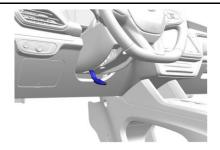
VEHICLE AT CHARGE STATION:

Terminate charging and disconnect the charge cable from the vehicle.



4. Access to the occupants

Refer to the front page for illustrations high strength zones and specific safety related component locations.







Steering Column Adjustment

Seat Adjustment



- The windshield is made of Laminated Glass



- The side door windows and liftgate window are made of Tempered Glass



5. Stored energy / liquids / gases / solids

















Coolant leaking from the battery pack can become unstable and a risk for thermal runaway. Check the battery pack temperature using a thermal imaging camera.

6. In case of fire















Potential for Battery Re-Ignition.



A battery on fire will not explode.



Use copious amounts of water to cool the battery to extinguish the fire.

7. In case of submersion

All high voltage components and the high voltage battery enclosure are connected to the vehicle chassis ground. If the vehicle is immersed in water, you will not be electrocuted by touching the vehicle.

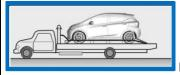
8. Towing / transportation / storage





Front Hook

Rear Hook



Flatbed towing is the best way to transport the vehicle.







9. Important additional information

.0. Explanation	of pictograms used			
4	Electric Vehicle		Flammable	
<u> </u>	General warning sign		Toxic	
4	Warning, Electricity		Corrosive	
Li-ion	Battery Technology		Injury Risk	
	Lifting Points	(A)	Use Water	
	Thermal Imaging Camera			